

# ALP-600 ANTENNA BRACKET KIT Order No. 878898 PN 801546

### **INSTRUCTION MANUAL**

#### **General Description**

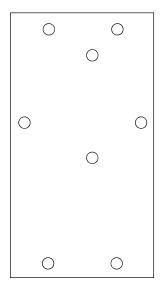
The ALP-600 Antenna Bracket Kit is a configuration of aluminum brackets with mounting hardware used to securely hold the ALP-600 Telescoping Antenna Mast.

The Universal Stadium Mounting Plate, (Figure 1) can be mounted vertically or horizontally depending upon the object in which it is mounted to. The Antenna Mast Bracket Assembly, (Figure 2) then easily attaches to the previously mounted plate by turning the hand knobs until tight.

#### **Components**

- Universal Stadium Antenna Mounting Plate
- Antenna Mast Bracket Assembly
- Antenna Bracket Hardware Kit
- 2 U-bolts

- 4 Hex Nuts
- 4 Flat and Lock washers
- 2 Lag Screws
- 4 Wing Nuts



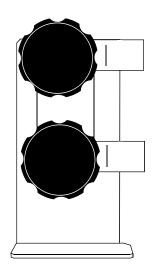
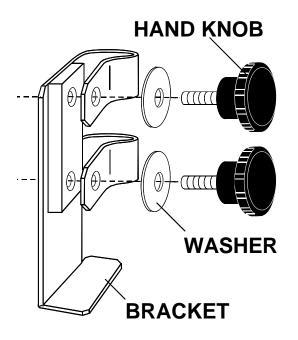
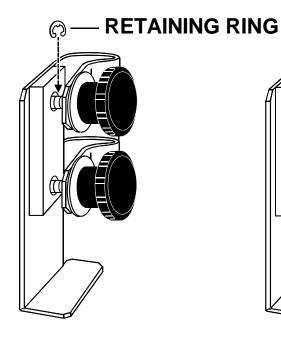


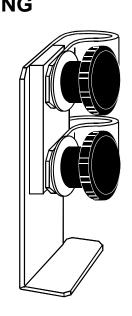
Figure 1 Universal Stadium Mounting Plate

Figure 2
Antenna Mast Bracket Assembly

#### **Antenna Mast Bracket Assembly**







**FINAL ASSEMBLY** 

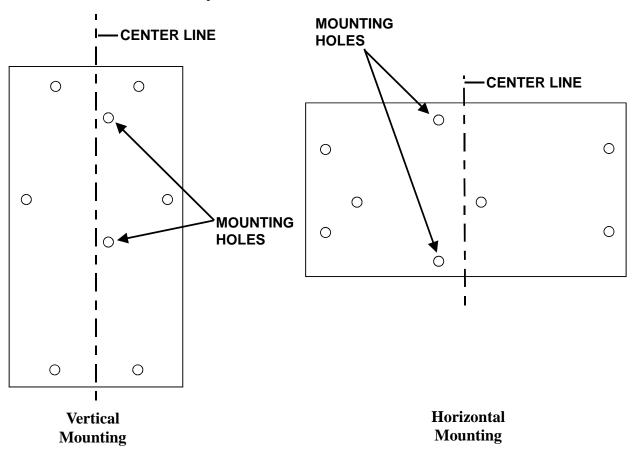
Figure 3 Figure 4 Figure 5

#### **Assembly**

Insert hand knob with 3/8" flat washer into antenna mast bracket assembly, see Figure 3.

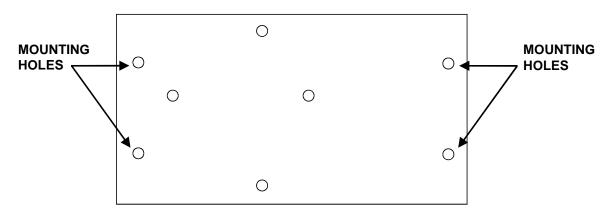
Insert retaining ring into groove on hand knob under loop strap on antenna mast bracket, see Figure 4. Repeat following step for remaining hand knob.

## **Universal Stadium Mounting Plate and Antenna Mast Bracket Assembly**



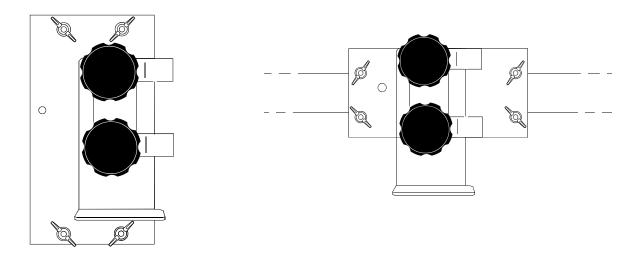
Hole alignment will be off center to right side.

Hole alignment will be off center to left side.



U-clamps or lag screws may be used for permanent mounting

Figure 6 Mounting Holes



Vertical Horizontal

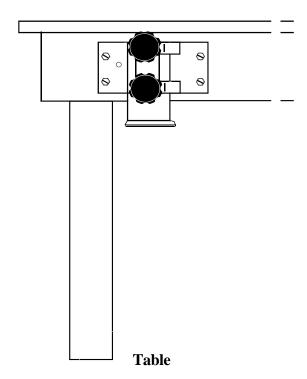


Figure 7
Mounting Suggestions

PRINTED IN U.S.A.. Copyright© 1997 by Telex TELEX COMMUNICATIONS, INC. All rights reserved July 1997